
SUPERMARKET INDUSTRY BROCHURE







Chase Doors AirGard 973 shown in stock room application.

SUPERMARKET DOORS

Whether it's a traffic door, air barrier, roll-up door, fiberglass door or entry way door, Senneca Holdings has your entire supermarket application covered when it comes to door openings. Keep bugs and debris out by installing an Enershield Air Barrier above your secondary entry doors. Install double acting traffic doors to allow for ease-of-access for your employees. Durashield roll-up doors are perfect for allowing sunlight and ventilation into your back dock area, while deterring insects and debris. Still have questions? Please contact your local sales representative or call us at 800.543.4455.



Chase Doors

AIRGARD ECONOCLEAR®

TRAFFIC: Pedestrian, Push Cart
APPLICATIONS: Kitchen & Restaurant,
Retail & Supermarket, Industrial &
Commercial, Cooler, Freezer,
DOOR BODY: .120" clear PVC vinyl
HINGE: Top Mounted Gravity Hinge
AVAILABLE OPTIONS: Low Temperature or
Anti-Static PVC material, impact plates



Chase Doors

AIRGARD POLAR-PRO®

TRAFFIC: Pedestrian, Push Cart, Pallet Jack, Cooler, Freezer, Washdown APPLICATIONS: Kitchen & Restaurant, Retail & Supermarket, Industrial & Commercial, Cooler, Freezer (to -20°F only), Washdown DOOR BODY: .080" thick USDA-Grade clear low temp PVC vinyl

HINGE: Spring Hinge System

AVAILABLE OPTIONS: .120" thick USDAGrade Clear Low Temp PVC, 30" tall gray or
clear impact plates (on both sides)



Chase Doors

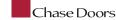
AIRGARD® 100

TRAFFIC: Pedestrian, Push Cart, Pallet Jack, Forklift

APPLICATIONS: Industrial & Commercial, Retail & Supermarket, Cooler, Freezer DOOR BODY: 45 oz. abrasion-resistant, vinyl coated nylon material, flexible stays (one row per panel), top / bottom / jamb side wipers, 3" center overlap.

WINDOW: 30" x 14" window.
HINGE: Top Mounted Gravity Hinge
AVAILABLE OPTIONS: Window Options,
Impact Plates / Pocket Weights, Hinge &
Color Options





AIRGARD® 200

TRAFFIC: Pedestrian, Push Cart, Pallet Jack, Forklift

APPLICATIONS: Industrial & Commercial, Retail & Supermarket, Cooler, Freezer DOOR BODY: Constructed of two layers of abrasion-resistant, textured PVC laminated back to back, two rows of flexible horizontal stays, 3" center overlap, balloon jamb edge seals, top and bottom wipers,

WINDOW: Type 50, centered in each panel HINGE: Top Mounted Gravity Hinge AVAILABLE OPTIONS: Window Options, Impact / Kick Plates, Hinge & Color Options



Chase Doors

AIRGARD® 300

TRAFFIC: Pedestrian, Push Cart,
Pallet Jack, Forklift
APPLICATIONS: Industrial & Commercial,
Retail & Supermarket, Cooler, Freezer
DOOR BODY: Constructed of layers of
bonded two-ply "belting" material, two
rows of flexible horizontal stays, low temp
applications to -30°F, 3" center overlap, 2"
balloon jamb edge seals, top and bottom
wipers, Forest Green only.

WINDOW: Type 50, centered in each panel HINGE: Top Mounted Gravity Hinge AVAILABLE OPTIONS: Window Options, Impact / Kick Plates, Hinge Options



Chase Doors

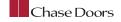
AIRGARD® 973

TRAFFIC: Pedestrian, Push Cart,
Pallet Jack, Forklift

APPLICATIONS: Industrial & Commercial,
Retail & Supermarket, Cooler

DOOR BODY: Constructed with a .160" thick
PVC door body and a two-ply vinyl coated
nylon bracket pocket. 3" overlap at the center
on bi-parting doors provides a noise and
temperature barrier. 48" high USDA accepted
textured vinyl impact plates (both sides)
WINDOW: Extra large viewing area
HINGE: Top Mounted Cravity Hinge
AVAILABLE OPTIONS: Window Options,
Impact / Kick Plates, Hinge & Color Options





AIRGARD® UNI-FLEX 240

TRAFFIC: Pedestrian, Push Cart, Pallet Jack, Forklift

APPLICATIONS: Industrial & Commercial, Retail & Supermarket, Cooler, Freezer DOOR BODY: Constructed of two layers of .120" laminated PVC with a total thickness of .240", embossed finish, 3" center overlap

WINDOW: Type 50 centered in each panel HINGE: Top Mounted Gravity Hinge AVAILABLE OPTIONS: Window Options

WWW.SENNECA.COM





AIRGARD® MEGA-PRO

TRAFFIC: Pedestrian, Push Cart, Pallet Jack, Forklift

APPLICATIONS: Interior Applications
Only. Light Industrial, Commercial,
Retail & Supermarket, Cooler, Freezer,
Washdown

DOOR BODY: Constructed of .160" thick Clear Low Temp PVC and Galvanized Steel Universal Mounting Hardware (In-Jamb or Face-of-Wall

HINGE: Spring Hinge System, Bottom Breakaway Hinges

AVAILABLE OPTIONS: .240" thick Clear PVC, .275" thick Clear PVC, .275" thick Low Temp Clear PVC, 48" tall black Impact Plates (on both sides)



Chase Doors

AIRGARD® MEGA-PRO HD

TRAFFIC: Pedestrian, Push Cart, Pallet Jack, Forklift

APPLICATIONS: Industrial & Commercial, Retail & Supermarket, Washdown DOOR BODY: Constructed of Industrial Grade Clear PVC panels, Powder Coated Galvanized Steel Mounting Hardware, and Rugged Frame.

HINGE: Spring Hinge System

AVAILABLE OPTIONS: 48" tall black
Impact Plates









DURULITE® RETAILER

TRAFFIC: Pedestrian & Push Cart
APPLICATIONS: Kitchen & Restaurant,
Industrial & Commercial, Cooler
DOOR BODY: Panel thickness is 1-1/2",
skin thickness is 1/8". Rotationally molded
polyethylene outer skin retains properties
to -40°F.

WINDOW: Large Polycarbonate, black PVC frame.

HINGE: V-Cam Hinge System

AVAILABLE OPTIONS: Window options,
Impact / Kick Plates, Teardrop Bumpers, Cart

Guards, SlideTrac Bumpers™





SCP / SCG SERIES

TRAFFIC: Pedestrian & Push Cart
APPLICATIONS: Kitchen & Restaurant,
Retail & Supermarket

DOOR BODY: .75" sustainable, moisture resistant, composite wood core, 1" total door thickness.

WINDOW: 9" x 14" gasketed window, clear acrylic

HINGE: Eliason Easy Swing® Hinge
AVAILABLE OPTIONS: Window options,
Impact / Kick Plates, .032" decorative
high-pressure laminate (both sides), Full
perimeter gasketing (specify SCG series)



Chase Doors

DURULITE® RETAILER XHD

TRAFFIC: Pedestrian & Push Cart
APPLICATIONS: Kitchen & Restaurant, Retail &
Supermarket, Cooler, Washdown
DOOR BODY: 1-1/2" overall panel thickness,
Non-CFC urethane foam core, rotationally
molded polyethylene outer skin thickness is 1/8"
and retains properties to -40°F. Replaceable
perimeter edge gasketing and a 1" diameter hinge
post molded into door (full length). Reinforced
leading edge aluminum extrusion.
HINGE: V-Cam Hinge System

AVAILABLE OPTIONS: Partial Door Gasketing, Window Options, Impact / Kick Plates, Teardrop Bumpers, Locking Devices, Cart Guards, SlideTrac Bumpers™



Chase Doors

DURULITE® STANDARD

TRAFFIC: Pedestrian, Push Cart, Pallet Jack APPLICATIONS: Kitchen & Restaurant, Retail & Supermarket, Industrial & Commercial, Cooler, Freezer, Washdown DOOR BODY: 1-7/8" overall panel thickness, 1/8" rotationally molded polyethylene outer skin thickness and retains properties to -40°F. Non-CFC urethane foam core, leading and back edge Internal reinforcement, gasketing.

HINGE: V-Cam Hinge System

AVAILABLE OPTIONS: Lower Hinge Guards,
Window Options, Impact / Kick Plates,
Teardrop Bumpers, 180° x 90° Hardware,
Spring Assist, Locking Devices



Chase Doors

XLP 5000

TRAFFIC: Pedestrian & Push Cart
APPLICATIONS: Kitchen & Restaurant,
Retail & Supermarket, Commercial
DOOR BODY: Rotationally molded
polyethylene panel with integrated bumper
system molded into door skins, hollow core,
anodized aluminum back spine.
HINGE: Custom XLP Concealed

Hinge System

WINDOW: Molded-in 7" x 30" windows set in two-piece ABS frame

AVAILABLE OPTIONS: Powder Coated Back Spine in Black



Chase Doors

DURULITE® RETAILER R-25

TRAFFIC: Pedestrian, Push Cart, Pallet Jack APPLICATIONS: Kitchen & Restaurant, Retail & Supermarket, Industrial & Commercial, Cooler & Freezer DOOR BODY: 1/8" thick high-density rotationally molded polyethylene and Non-CFC urethane foam core. Replaceable perimeter edge gasketing, full height backspine.

HINGE: V-Cam Hinge System

AVAILABLE OPTIONS: Window Options,
Impact / Kick Plates, Teardrop Bumpers,
Cart Guards, Locking Devices, 180° x 90°
Hardware, SlideTrac Bumpers™





FCG SERIES

TRAFFIC: Pedestrian, Push Cart, Pallet Jack APPLICATIONS: Kitchen & Restaurant, Retail & Supermarket

DOOR BODY: .75" sustainable, moisture resistant, composite wood core, 1.5" total door thickness, Full length stainless steel panels (both sides), Perimeter seal WINDOW: 9" x 14" clear acrylic set in black

rubber molding
HINGE: Eliason Easy Swing® Hinge
AVAILABLE OPTIONS: Teardrop Bumpers,

Jamb Guards / Push Plates, Window Options





HCP-10 / HCG-10

TRAFFIC: Pedestrian, Push Cart, Pallet Jack APPLICATIONS: Retail & Supermarket, Industrial & Commercial DOOR BODY: Urethane foam core with a high strength structural PVC frame,

a high strength structural PVC frame, 1-1/2" total door thickness, High-impact thermoplastic exterior, 18" high teardrop Bumpers (both sides). WINDOW: 14" x 16" clear acrylic, double

glazed set in black rubber molding
HINGE: Eliason Easy Swing® Hinge
AVAILABLE OPTIONS: 24" high scuff plate
(both sides), perimeter seal



4

LWP SERIES

TRAFFIC: Pedestrian, Push Cart, Pallet Jack APPLICATIONS: Kitchen & Restaurant, Retail & Supermarket

DOOR BODY: .063" thick tempered aluminum alloy with delta formed vertical edges, anodized aluminum finish.

WINDOW: 9" x 14" clear acrylic set in black rubber molding

HINGE: Eliason Easy Swing® Hinge AVAILABLE OPTIONS: Window options, 12" high stainless steel base plate (both sides), .032" decorative high-pressure laminate (both sides).



Eliason FCG Series shown in a supermarket application.











P-11 PLUS

TRAFFIC: Pedestrian, Push Cart, Pallet Jack APPLICATIONS: Kitchen & Restaurant. Retail & Supermarket, Industrial & Commercial

DOOR BODY: High strength polymer cell core with 1/2" PVC frame, 5/8" total door thickness, high impact thermoplastic exterior, galvanized steel powder coated

WINDOW: 14" x 16" clear acrylic set in black rubber molding.

HINGE: Eliason Easy Swing® Hinge **AVAILABLE OPTIONS:** 9" x 30" ADA-**Compliant Windows**



ELIASON°

Chase Doors SR-9000 Traffic Door shown in stockroom to sales application.

PE-500 / PG-500

TRAFFIC: Pedestrian, Push Cart, Pallet Jack APPLICATIONS: Kitchen & Restaurant, Retail & Supermarket

DOOR BODY: High density polyethylene textured both sides with a stainless steel back channel, 1/2" total door thickness. WINDOW: 9" x 14" acrylic set in black rubber molding

HINGE: Eliason Easy Swing® Hinge **AVAILABLE OPTIONS:** Window options, Jam

Guards, Impact Plates, Teardrop Bumpers, Perimeter Seal



ELIASON°

PMP-2

TRAFFIC: Pedestrian, Push Cart, Pallet Jack APPLICATIONS: Kitchen & Restaurant. Retail & Supermarket

DOOR BODY: 1/4" thick ABS material reinforced with 2 pieces of 1/4" x 7" ABS along the jamb side, creating a back spline with a total thickness of 3/4" (capped with stainless steel back channel), textured surface (front side only)

WINDOW: 14" x 16" clear acrylic set in black rubber molding

HINGE: Eliason Easy Swing® Hinge **AVAILABLE OPTIONS:** ABS Impact Plates, ADA Compliant Windows, Lower Hinge Guards



DSP-3

TRAFFIC: Pedestrian, Push Cart, Pallet Jack APPLICATIONS: Kitchen & Restaurant, Retail & Supermarket DOOR BODY: 16 gauge stainless steel with delta formed vertical edges. WINDOW: 9" x 14" clear acrylic set in black rubber molding HINGE: Eliason Easy Swing® Hinge **AVAILABLE OPTIONS:** 11" x 16" diamond shape translucent acrylic windows.






Chase Doors

Window Options

DURULITE® INDUSTRIAL

TRAFFIC: Pedestrian, Push Cart, Pallet Jack, Forklift

APPLICATIONS: Retail & Supermarket, Industrial & Commercial, Cooler, Freezer, Washdown DOOR BODY: 1-7/8" Overall thickness, 1/4" thick rotationally molded polyethylene skin retains properties to -40°F, leading & back edge internal reinforcement & gasket WINDOW: 1/8" polycarbonate, black frame, HINGE: V-Cam Hinge System **AVAILABLE OPTIONS:** 180° x 90° Hardware, Teardrop Bumpers, Impact / Kick Plates, Lower Hinge Guards, Spring Assist, Locking Devices,





FX-9000

TRAFFIC: Pedestrian, Push Cart, Pallet Jack, Forklift

APPLICATIONS: Retail & Supermarket, Industrial & Commercial, Cooler **DOOR BODY:** Overall panel thickness is 1-3/4", both sides of each door panel are clad with impact resistant ABS plastic, CFC-Free foam core, full perimeter gaskets. WINDOW: 14-1/2" x 22-1/2" impact resistant polycarbonate vision panel set in sealed internal rigid PVC frame

HINGE: V-Cam Hinge System **AVAILABLE OPTIONS:** Aluminum Jamb **Guard, Spring Assist, Teardrop Bumpers**



Chase Doors

PROLINE 300 / 400

TRAFFIC: Pedestrian, Push Cart, Pallet Jack, Forklift APPLICATIONS: Retail & Supermarket, Industrial & Commercial, Cooler DOOR BODY: Wood Core, 1-1/2" thick (insulated, with foam), 3/4" thick (noninsulated), steel spine reinforcement, full perimeter replaceable bulb gaskets WINDOW: Single panel 1/8" thick polycarbonate (for wood core), double pain (insulated)

HINGE: V-Cam Hinge System **AVAILABLE OPTIONS:** Window options. Lower Hinge Guards, Impact / Kick Plates, Teardrop Bumpers, Cart Guards, Insulated / Non Insulated, Partially Gasketed Doors



Chase Doors

SR-9000

TRAFFIC: Pedestrian, Push Cart, Pallet Jack, Forklift

APPLICATIONS: Retail & Supermarket, Industrial & Commercial, Cooler, Washdown **DOOR BODY:** Overall panel thickness is 1-3/4", both sides of door panel clad with impact resistant ABS plastic. CFC-Free foam core and full perimeter gaskets **WINDOW:** 14-1/2" x 22-1/2" Impact resistant polycarbonate vision panel set in PVC frame **HINGE: V-**Cam Hinge System **AVAILABLE OPTIONS:** Aluminum Jamb

Guard, Spring Assist, Teardrop Bumpers up





WWW.SENNECA.COM WWW.SENNECA.COM



ELIASON

GATE/CAFE TRAFFIC DOORS

SCP GATE / CAFE

TRAFFIC: Pedestrian & Push Cart
APPLICATIONS: Kitchen & Restaurant,
Retail & Supermarket
DOOR BODY: .75" sustainable, moisture
resistant, composite wood core, 1" total
door thickness. .032" decorative highpressure laminate (both sides)
EDGE TRIM: Black plastic molding
HINGE: Eliason Easy Swing® Hinge
AVAILABLE OPTIONS: Contour top and
bottom, graphic door model option.



ELIASON°

LWP GATE / CAFE

TRAFFIC: Pedestrian

APPLICATIONS: Kitchen & Restaurant,
Retail & Supermarket

DOOR BODY: .063" thick tempered
aluminum alloy, shown above with
optional high-pressure laminate.

HINGE: Eliason Easy Swing® Hinge

AVAILABLE OPTIONS: Contour top, .032"
decorative high-pressure laminate (both
sides). Wide selection of stock laminates
available. Custom laminates can be
specified.



SCP Gate / Cafe shown with graphic door option.



ELIASON°

P-11 PLUS GATE / CAFE

TRAFFIC: Pedestrian & Push Cart
APPLICATIONS: Kitchen & Restaurant,
Retail & Supermarket
DOOR BODY: .5" thick polymer cell core
with .5" solid PVC frame, 5/8" total door
thickness. High-Impact Thermoplastic
exterior (both sides), available in multiple
colors. Shown above with optional

mounting post.

HINGE: Eliason Easy Swing® Hinge

AVAILABLE OPTIONS: Mounting Post,

Various Color Options





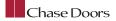
PMP GATE / CAFE

TRAFFIC: Pedestrian & Push Cart APPLICATIONS: Kitchen & Restaurant, Retail & Supermarket

DOOR BODY: .25" thick ABS material, reinforced with 2 pieces of .25" x 7" ABS along the jamb side (creating a .75" thick back spline). Shown above with optional mounting post.

HINGE: Eliason Easy Swing® Hinge
AVAILABLE OPTIONS: Mounting Post,
Various Color Options





SRP-5000 GATE / CAFE

TRAFFIC: Pedestrian & Push Cart
APPLICATIONS: Kitchen & Restaurant, Retail
& Supermarket

DOOR BODY: .5" thick USDA accepted stress relieved high-density, textured polyethylene panels, raised 10" from the floor. Standard 3.5" diameter powder coated gray steel posts that anchor to the floor.

EDGE TRIM: Black plastic molding
HINGE: Ultra-Soft Touch™ assisted gravity
hinge system is "hidden" in back spine.

AVAILABLE OPTIONS: Powder coated black and white steel posts, optional panel colors available.





COLDGUARD SLIDING

TRAFFIC: Pedestrian, Push Cart, Pallet Jack, Forklift

APPLICATIONS: Retail & Supermarket, Restaurant, Restaurant, Food Processing, Institutional, Food Processing, Institutional, Cold Storage, Industrial Cold Storage, Industrial DOOR BODY: Thermally neutral fiberglass

DOOR BODY: Heavy duty track system with permanently lubricated rollers, molded polymer face casings and impact resistant FRP perimeter panel framing with a CFC-Free foamed-in-place polyurethane insulation. Standard finish is 26 gauge USDA embossed white galvanized steel. Available in 4" and 6" panel thickness with an R Value of 26 and 40, respectively. Heavy duty under-panel track and a panel gasket system. WINDOW: Vision panels available in non-heated (cooler) or heated (freezer)

OPERATOR: Standard 1900-RLS-M Operator,
Optional 1900-RLS Operator available
AVAILABLE OPTIONS: Various Cladding Options,
Accessory and Hardware Options



Chase Doors

COLDGUARD SWINGING

TRAFFIC: Pedestrian
APPLICATIONS: Retail & Supermarket,
Restaurant, Food Processing, Institutional
Cold Storage, Industrial

DOOR BODY: Thermally neutral fiberglass reinforced pultrusion (FRP) framework with CFC-Free foamed-in-place polyurethane core. Front casings are fiberglass reinforced pultrusions (FRP) with molded polymer plastic thru-wall and mirror image casings. Positive seal magnetic gasket is standard, along with self-lubricating cam lift hinges and standard cold storage latch.

WINDOW: Vision panels available in non-heated (cooler) or heated (freezer)

OTHER: Meets HR-6 Energy Independence and Security Act Requirements AVAILABLE OPTIONS: Various Cladding Options, Accessory and Hardware Options, 6" Door Thickness for Extreme Cold



Chase Doors

COLDGUARD VERTICAL LIFT

TRAFFIC: Pedestrian, Push Cart, Pallet Jack. Forklift

APPLICATIONS: Retail & Supermarket, Restaurant, Food Processing, Institutional, Cold Storage, Industrial

DOOR BODY: Thermally neutral fiberglass reinforced pultrusion (FRP) framework and foamed-in-place core. Standard torsion spring counterbalance system, heavy duty hardware and 3" tracks and a neoprene seal on face of casings. Track mounted neoprene rubber low temp cloth reinforced gasket located on the bottom edge of the door. Freezer doors equipped with 115 volt perimeter heat cables.

WINDOW: Vision panels available in nonheated (cooler) or heated (freezer) OPERATOR: Standard Power Operator AVAILABLE OPTIONS: Various Cladding Options, Accessory and Hardware Options





COLDGUARD GLASS SERIES


TRAFFIC: Pedestrian

APPLICATIONS: Retail & Supermarket,
Cooler, Freezer

DOOR BODY: Aluminum door frame, reversible door swing, automatic hold-open, electrical hinge pin, torque and sag adjust, magnetic door gaskets, standard 27" deep shelving.

OTHER: EISA Compliant

AVAILABLE OPTIONS: 2 or 3 Pane Heated / Non-Heated Glass, Energy-Free Cooler Door, French Door Frame (cooler only), Pass-Thru Door Version, Prostar LED



Chase ColdGuard Sliding Cold Storage Door shown in Freezer room application.







Chase Doors

FIB-R-LITE FIBERGLASS

TRAFFIC: Pedestrian

APPLICATIONS: Restaurant, Retail & Supermarket, Pharmaceutical, Food Processing, Industrial, Clean Room, Corrosive

DOOR BODY: In-Mold 25-30 mil gel coat and muscular bi-axial glass fiber structural reinforcement layer. Phenolic Resin Impregnated Honeycomb core is standard.

AVAILABLE OPTIONS: Window Options, Lite Kit Options, Polypropylene Honeycomb Core, Gypsum Mineral Core, Polyisocyanurate Foam Core, Thresholds, Door Sweeps, Door Louvers, Weatherstrips and Gaskets, Astragals, Frame



Fib-R-Lite Fiberglass Door shown in interior corridor application.





ROLL-UP DOORS

CONTROLSA 100SR / 110RI HIGH **SPEED DOORS**

TRAFFIC: Pedestrian, Push Cart, Pallet Jack, forklift, vehicle

APPLICATIONS: Retail & Supermarket, Pharmaceutical, Food Processing, Industrial, Aviation, Car Wash (Cold Storage - Model 104SF) DOOR BODY: 30 mil heavy duty, vinyl coated polyester material, added panel retention, frame quide system

FEATURES: PLC Controller & Frequency Inverter, Soft Bottom Edge, Electronic Safety Sensor **ACTIVATION OPTIONS:** Push Buttons, Pull Cords, Photo Cell, Motion Detector, Radio Transmitter /

DEGREE OF PROTECTION: Normal Environments without condensation





Chase Doors

CONTROLSA 140RA EXTERIOR HIGH SPEED DOOR

TRAFFIC: Pedestrian, Push Cart, Pallet Jack, forklift, vehicle

APPLICATIONS: Retail & Supermarket, Pharmaceutical, Food Processing, Industrial, Aviation, Car Wash

DOOR BODY: 30 mil heavy duty, vinyl coated polyester material, added panel retention, frame guide system

FEATURES: PLC Controller & Frequency Inverter, Soft Bottom Edge, Electronic Safety Sensor System

ACTIVATION OPTIONS: Push Buttons, Pull Cords, Photo Cell, Motion Detector, Radio



10



ROLL-UP DOORS

TRAFFIC: Pedestrian, Push Cart, Pallet Jack, forklift

APPLICATIONS: Retail & Supermarket, Industrial, Manufacturing DOOR BODY: Constructed with your

choice of Bug or Bird Screen, Solid Vinyl or Wire Mesh. Can be placed on the inside or outwide of a building and can be mounted either in jamb, on the face of wall, or with standoff brackets. **AVAILABLE OPTIONS: Manual or Motor**

Operation, Sliding Doors Bug or Big Screen material, Solid Vinyl material, Wire Mesh material





INDUSTRIAL CURTAINS

TRAFFIC: Pedestrian, Push Cart, Pallet Jack, forklift

APPLICATIONS: Retail & Supermarket, Industrial, Food Processing, Distribution

DOOR BODY: 18 oz. material with a top reinforced sewn hem with stainless steel grommets available in 12", 18" or 24" increments.

AVAILABLE OPTIONS: Window Options Available, Optional Track System, Various Color Options





INSULATED CURTAINS

TRAFFIC: Pedestrian, Push Cart, Pallet Jack, Forklift, Vehicle APPLICATIONS: Retail & Supermarket,

Food Processing, Industrial, Distribution, **Cold Storage** DOOR BODY: 18 oz. vinyl coated polyester

fabric material and an inner core of single

or double ply double bubble insulation. Each wall made of 54" wide panels **AVAILABLE OPTIONS:** Window Options, Bottom Hem for pipe or chain, Glued Adhesive, Track and Trolly Hardware, Vertical Stiffener Pockets, Cut Out Reinforced Hand Pulls, 6" Floor Sweep





STRIP DOORS

TRAFFIC: Pedestrian, Push Cart, Pallet Jack, Forklift APPLICATIONS: Kitchen & Restaurant, Retail & Supermarket, Industrial & Commercial, Cooler & Freezer DOOR BODY: Strip PVC material of choice, various bracket choices available. **BRACKET OPTIONS:** Threaded Stud variations, TMI Loc variations, Standard

MATERIAL OPTIONS: Standard Clear PVC, Low Temp, Reinforced, Extra Low Temp, Offset Double Ribbed variations, Opaque Black and White, Anti-Static, Weld Screen and Safety Orange.

and Heavy Duty Overhead



MICROSHIELD AIR BARRIER

TRAFFIC: Pedestrian, Push Cart, Pallet Jack, Forklift

APPLICATIONS: Retail & Supermarket, Restaurant, Food Processing, Institutional CONSTRUCTION: Compact, low-profile, available in 3,4 and 6 Feet lengths. Standard 110v plug-in units with 2 speed settings. Standard model includes remote and magnetic reed switch for Automatic Activation.

OTHER: CSA Listed in Canada and UL Listed in US and Canada.

AVAILABLE OPTIONS: Color Options Available



Strip Door shown as secondary door in a walk-in cooler/freezer application.





TRAFFIC DOORS

Common Applications:

Sales to Back Room, Break Room, Food Prep Areas, Offices, Walk-In Coolers



COLD STORAGE DOORS

Common Applications:

Reach-In Coolers & Freezers, Beer Caves, Drink Coolers Walk-in Coolers & Freezers, Cold Storage Environments



AIR BARRIERS

Common Applications:

Front Entrance, Loading Docks, Entry / Exit, Walk-In Coolers



FIBERGLASS DOORS

Common Applications:

Restrooms, Pharmacy, Break Rooms, Entry / Exit, Exterior Fire Doors, Fire Corridor, Electrical Room





ROLL-UP DOORS

Common Applications:

Sales to Back Room, Loading Docks, Secondary Entry / Exit, Walk-In Coolers



13

STRIP DOORS

Common Applications:

Stock Room, Back Area, Open Coolers, Offices





12

OTHER INDUSTRIES SERVED:



SUPERMARKETS / GROCERY STORES



RETAIL



INDUSTRIAL



COMMERCIAL



KITCHEN



RESTAURANT

In our continuing effort to improve, some specifications or descriptions may change. We reserve the right to make changes without notice or recourse.















